

Daily Derivatives & Market Report

CONTENTS

Page No.	Particulars
2	Market Summary
3	Nifty Futures – Derivatives Snap
4	Bank Nifty Futures – Derivatives Snap
5	Activity in Nifty Options
6	What do Nifty Technical suggest
7	Disclaimer

Index Trend Analysis

Pivot(Daily)	Close	S2	S1	Pivot	R1	R2	Daily	Weekly	Monthly
Nifty	11669	11482	11576	11651	11744	11819	Neutral	Neutral	Buy
Sensex	39758	39054	39406	39687	40039	40320	Neutral	Neutral	Buy
Nifty Futures	11673	11481	11577	11656	11752	11831	Neutral	Neutral	Buy
Bank Nifty	24893	23699	24296	24717	25314	25736	Buy	Buy	Neutral
CNX IT	20732	20462	20597	20805	20940	21148	Neutral	Neutral	Buy
CNX Midcap	17135	16940	17037	17104	17201	17268	Buy	Buy	Neutral
CNX Small Cap	5729	5649	5689	5759	5798	5868	Neutral	Neutral	Neutral



Market Summary

Domestic Indices	Close	Points	% Chg
SENSEX	39757.58	143.51	0.36
NIFTY	11669.15	26.75	0.23
MIDCAP	14958.71	54.09	0.36
SMLCAP	14781.89	-106.19	-0.71
BSEFMC	10913.31	-9.33	-0.09
AUTO	17462.18	-54.90	-0.31
POWER	1743.57	14.22	0.82
REALTY	1855.52	51.46	2.85
BSE IT	20915.00	-143.79	-0.68
BANKEX	28531.21	1142.60	4.17
OILGAS	11820.41	-305.71	-2.52
METAL	8190.07	-17.44	-0.21

		Pre.	%
Currency Futures	Close	Pts	Chg
25-Nov-20 USD-INR	74.58	-0.02	-0.03
25-Nov-20 EUR-INR	86.92	-0.50	-0.57
25-Nov-20 GBP-INR	96.31	-0.46	-0.47
25-Nov-20 JPY- INR	71.50	-0.43	-0.60

Advance/ Decline	Adv	Dec	Un Ch.
NSE	698	1145	128
BSE	1078	1586	147

FII/DII Capital Mkt*	Buy	Sell	Net
DII	3816	4350	(534)
FII	6825	6084	741

^{*}NOTE: - FII AND DII data figure is provisional

Market Commentary

The start of the trading day was on a positive note, taking support with FICCI President Sangita Reddy's statement that India's strategy of dealing with the COVID-19 crisis has paid off and the country's economy is set to bounce back and emerge stronger. She said it was time to take bold actions and push the growth agenda vigorously. Adding some optimistic among traders, Ministry of Finance has said the GST revenue collections for the month of October 2020 were Rs 1,05,155 crore, which is 10 percent higher than October 2019. This made it the first time monthly revenues crossed the Rs 1 lakh crore mark in FY21.

But soon, markets turned volatile and traded in red, amid a private report that the pandemic-induced growth contraction and additional spending to support the needy amounting to a little over 2 percent of the economy are likely to push the combined fiscal deficit to 13 percent of GDP this fiscal - nearly double of the past year. The headline seasonally adjusted IHS Markit India Manufacturing PMI rose from 56.8 in September to 58.9 in October, and pointed to the strongest improvement in the health of the sector in over a decade.

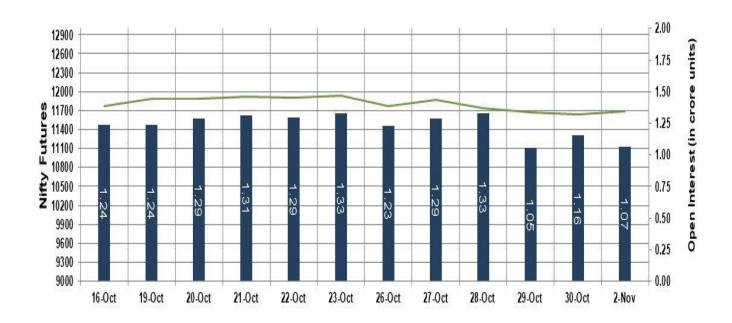
On the global front, European markets were trading higher. Asian markets settled mostly higher on Monday, after the manufacturing sector in China continued to expand in October, and at a faster rate, the latest survey from Caixin revealed on Monday with a manufacturing PMI score of 53.6. That's up from 53.0 in September and it moves further above the boom-or-bust line of 50 that separates expansion from contraction. Individually, October survey data pointed to a marked improvement in business conditions across China's manufacturing sector, with firms recording sharper rises in both output and total new work.

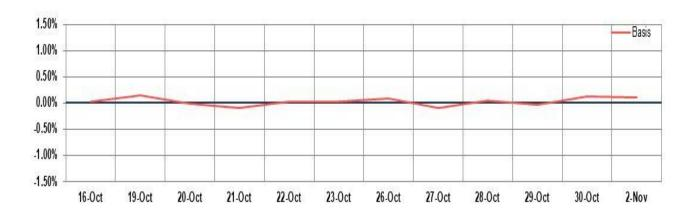
Market TO	Current	Previous	Net%
BSE CASH	2619	2123	23
NSE CASH	55466	50643	10
NSE FO	1503832	1267869	19

FII Derivatives	Buy	Sell	Net
Ind. Futures	5226.34	3999.75	1227
Ind. Options	176210	174436	(1754)
Stk. Futures	21653	21305	734
Stk. Options	7818.64	7724.15	94



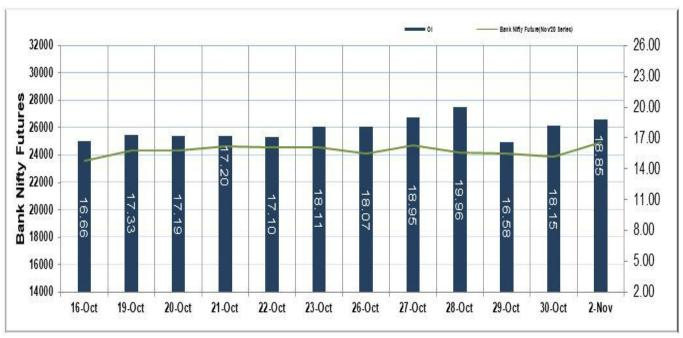
Nifty Futures

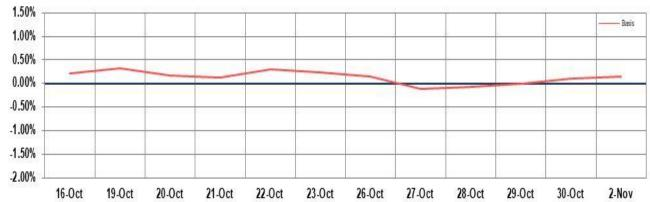






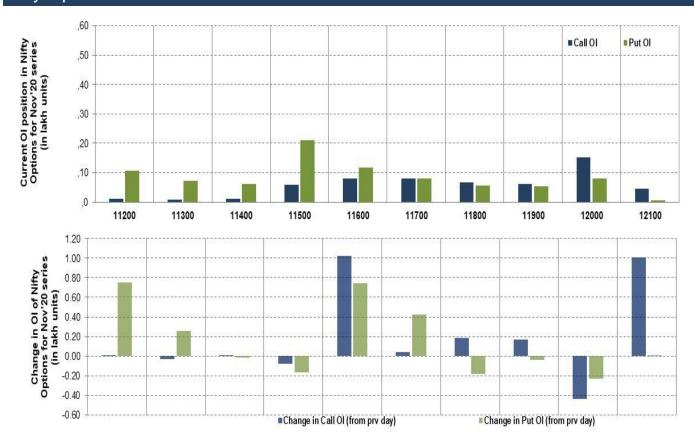
Bank Nifty Futures







Nifty Options



Note – Change in OI of Nifty Options refers to change from previous trading day Source-NSE, SIHL Derivatives Research (Institutional Equities)

- → Among Nifty calls 12,000 SP from the Nov month expiry was the most active call with a reduction of 0.04 million in open interests.
- → Among Nifty puts 11,500 SP from the Nov month expiry was the most active put with a reduction of 0.02 million in open interests.
- → The maximum OI outstanding for Calls was at 12,000 SP (1.53mn) and that for Puts was at 11,500 SP (2.11mn)



Nifty Technical & Indices Levels



Nifty Cash prices have settled at 11669.15 UP by 0.23 percent from the previous close. On the upper side it has resistance of 11790 and 11880 levels, while lower side it has support of 11550 and 11460 levels. Intraday traders should be cautious and take position accordingly.



Disclaimer:

The InformSation provided by SMS or in newsletter or in any document has been prepared by Shah Investor's Home Ltd (SIHL). The Information provided by SMS or in newsletter does not constitute an offer or solicitation for the purchase or sale of any financial instrument or as an official confirmation of any transaction. The information contained herein is from publicly available data or other sources believed to be reliable, but we do not represent that it is accurate or complete and it should not be relied on as such. SIHL or any of its affiliates/ group companies shall not be in any way responsible for any loss or damage that may arise to any person from any inadvertent error in the information contained in this report or SMS. This Information provided by SMS, reports or in newsletter is provided for assistance only and is not intended to be and must not alone be taken as the basis for an investment decision. The user assumes the entire risk of any use made of this information. Each recipient of this Information provided by SMS, report or in newsletter should make such investigation as it deems necessary to arrive at an independent evaluation of an investment in the securities of companies referred to in this information provided by SMS, report or in newsletter (including the merits and risks involved), and should consult his own advisors to determine the merits and risks of such investment. The investment discussed or views expressed may not be suitable for all investors. This information is strictly confidential and is being furnished to you solely for your information.

The information should not be reproduced or redistributed or passed on directly or indirectly in any form to any other person or published, copied, in whole or in part, for any purpose. The information provided by report or SMS is not directed or intended for distribution to, or use by, any person or entity who is a citizen or resident of or located in any locality, state, country or other jurisdiction, where such distribution, publication, availability or use would be contrary to law, regulation or which would subject SIHL and affiliates/ group companies to any registration or licensing requirements within such jurisdiction. The distribution of this Information provided by SMS or in newsletter in certain jurisdictions may be restricted by law, and persons in whose possession this Information provided by SMS or in newsletter comes, should inform themselves about and observe, any such restrictions. The information given or Information provided by SMS, report or in newsletter is as of the date of the issue date of report or the date on which SMS provided and there can be no assurance that future results or events will be consistent with this information. This information is subject to change without any prior notice. SIHL reserves the right to make modifications and alterations to this statement as may be required from time to time. However, SIHL is under no obligation to update or keep the information current.

Nevertheless, SIHL is committed to providing independent and transparent recommendation to its client and would be happy to provide any information in response to specific client queries. Neither SIHL nor any of its affiliates, group companies, directors, employees, agents or representatives shall be liable for any damages whether direct, indirect, special or consequential including lost revenue or lost profits that may arise from or in connection with the use of the information. Past performance is not necessarily a guide to future performance. The disclosures of interest statements incorporated in the Information provided by SMS, report or in newsletter are provided solely to enhance the transparency and should not be treated as endorsement of the views expressed in the report. The analyst for this report certifies that all of the views expressed in this report accurately reflect his or her personal views about the subject company or companies and its or their securities, and no part of his or her compensation was, is or will be, directly or indirectly related to specific recommendations or views expressed in this report.

About Us:

Shah Investor's Home Ltd (SIHL) is an ISO 9001:2008 Certified financial Services Company established in 1994 at Ahmadabad, Gujarat. Customer satisfaction is guaranteed through our diversified product portfolio, professional management and customer first attitude. SIHL was the first broking house in Gujarat with membership in National Securities Depository Ltd (NSDL) and was the first broking name providing services in NSE F&O in Ahmedabad. Today, SIHL ranks among the top most players in Gujarat in retail stock broking area with 45 branches, 350 franchisee across India and providing service to more than 1,25,000 clients.